





MAIRE TECNIMONT GROUP

- Leading worldwide Technology-driven Energy Services Provider focusing on Gas Monetization, Transition Fuels and Energy Transition
- Areas of expertise
 - Gas Monetization and Transition Fuels
 - Petrochemicals
 - Fertilizers
 - Oil & Gas Refining
 - Energy Transition
 - Green Chemistry
 - Renewable Energy
- Flexible Business Model spanning the entire value chain
 - From Technology- to Execution-Driven Business
- Strong Technological DNA
 - Portfolio of 1,850+ Patents

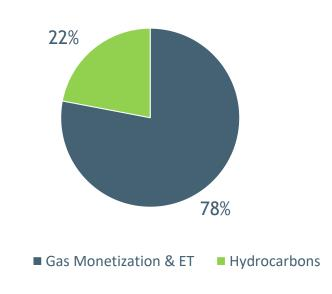
Key Indicators (FY2021)

€2.9bn	Revenues
€173.7m	EBITDA
€8.9m	Adjusted Net Cash
€9.5bn	Backlog
~9,300	Employees and E&I professional

Key Indicators (Q1 2022)

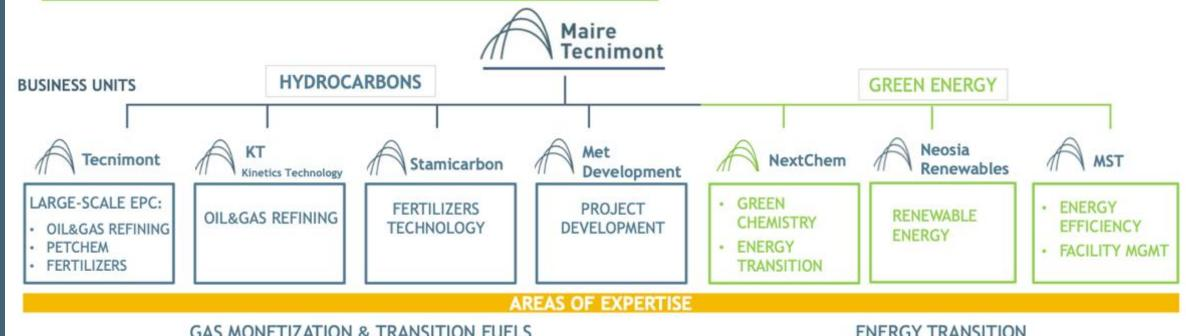
€728.4m	Revenues
€43.7m	EBITDA
€22.0m	Adjusted Net Cash
€9.3bn	Backlog
~9,400	Employees and E&I professionals

Total Backlog (Q1 2022)





GROUP STRUCTURE AND AREAS OF EXPERTISE



GAS MONETIZATION & TRANSITION FUELS

PETROCHEMICALS

- Polyethylene (LDPE, HDPE)
- Polypropylene
- Propane Dehydrogenation (PDH)
- **Aromatics**

OIL & GAS REFINING

- Refining
- Hydrogen and Syngas
- Sulphur Recovery
- Tail Gas Treatment
- Fire Heaters

FERTILIZERS

- Urea
- Ammonia
- Nitric Acid

ENERGY TRANSITION

- Low-Carbon Hydrogen
- CO2 Capture and Valorization
- Renewable Diesel, 2G Ethanol and SAF
- Plastic Upcycling, Waste to Chemical
- **Bioplastics**
- Solutions for Renewable Energy
- **Energy Efficiency**

JUST BUSINESS



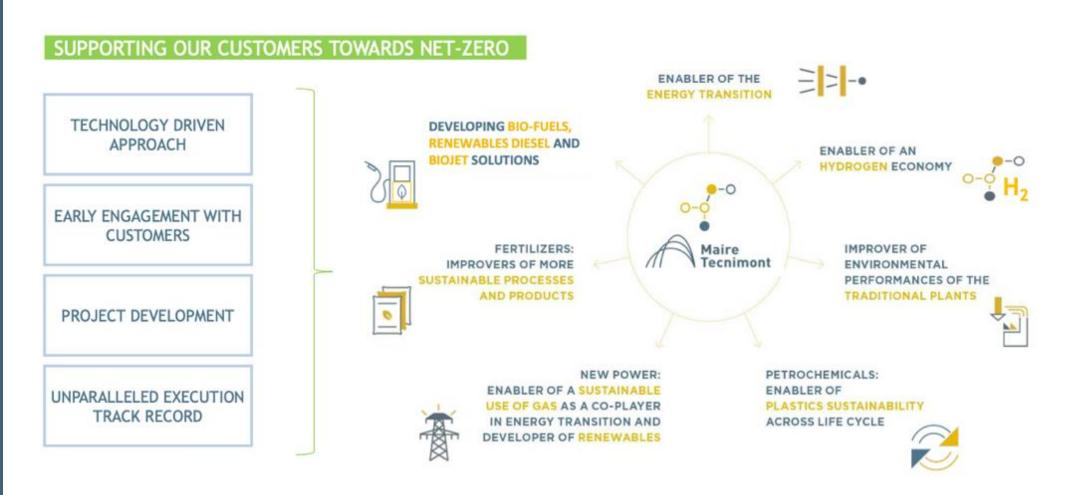
We enable evolution. We make it happen everyday. We lead the energy transition developing technologies for low-carbon hydrogen.





MAIRE TECHIMONT: THE PARTNER OF CHOICE IN ENERGY TRANSITION

We developed a comprehensive Suite of Solutions, leveraging on our Leading Positioning in Traditional Energy



Energy Transition Is The Physiological Evolution Of Our Traditional Business

JUST GLOBAL

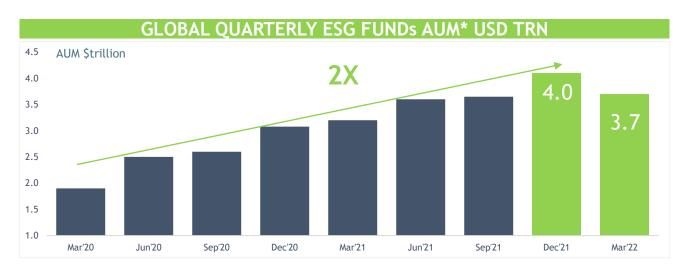


We enable evolution. We make it happen everyday. We bring social and economic values where we operate, supporting local communities.





SUSTAINABILITY BECOMING A KEY DRIVER ON THE GLOBAL FINANCIAL MARKETS



Source: Morgan Stanley, Morningstar, Maire Tecnimont

PRI SIGNATORIES and AUM* GROWTH 2006-2021 n. Of signatures 4500 140 AUM \$trillion 4000 120 3500 100 3000 80 2500 2000 60 1500 40 1000 20 500 2016 2017 2018 2019 2020 Assets under management (US\$ trillion) Number of Signatories

Source PRI, Maire Tecnimont

ESG FUNDS GROWTH

- ESG Funds AUM* 2X vs. Mar 2020, main drivers:
 - International Regulations (EU Taxonomy)
 - Increased Social Awareness
- Q1'22, +200 new funds, AUM decreased vs. Dec'21 on weak markets performance due to Conflict in Ukraine

ESG INVESTMENT EVOLUTION

- ESG trend is expected to continue also driven by regulatory development in EU and US.
- Energy Transition is a key driver for growth in Thematic and Impact ESG Investments

^{*}Assets Under Management

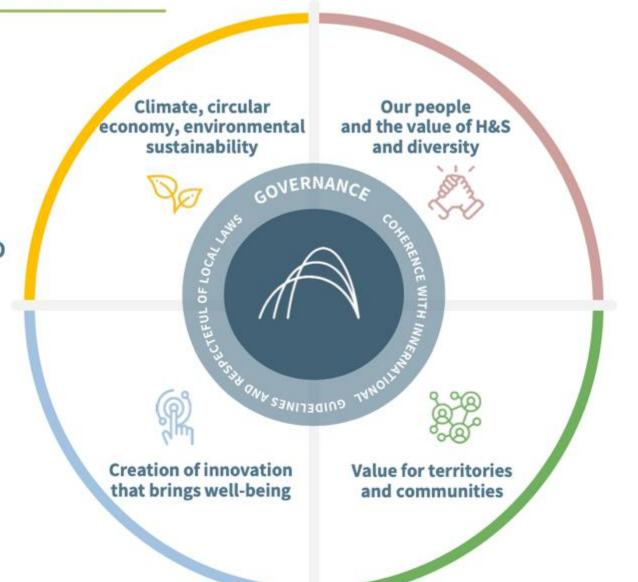


OUR SUSTAINABILITY STRATEGY

OUR STRATEGY IS ORIENTED

BY THE UN SDGs AND IS

BASED ON 4 PILLARS
































MAIRE TECNIMONT SUSTAINABILITY COMMITMENT



OUR STRATEGY:

Be a key enabler of the Energy Transition lowering the environmental impact of traditional processes, while being at the same time an Enabler of Social Progress

2021

- Ε
- Enabling Client's Decarbonization: Technological Solutions for Green Energy
- · Launch of the Green Village project and MET Zero Task Force kicked off
- Net Zero Ambitions: Scope 1,2 by 2030, Scope 3 by 2050
- S
- Leading HSE performance: LTIR 3.5x better than industry benchmark
- Launch of Diversity & Inclusion workgroup
- 1300+ Suppliers screened (ESG)
- G
- Adopted Business Integrity Policy
- 10% ESG target in all 2021 MBOs
- 53% Females in the Boards

IMPROVED EXTERNAL RECOGNITION

MSCI rating improved to AA from A in March 2022



More About 2021 Sustainability Report



Our Successful Journey Continues...

